

Annual Data Survey Results

FCOM & NAFC Survey Data

Data requested from 51 MI clinics

- 23 Clinics responded (45%)
 - Last year 27 responses, 56%
 - Annual survey is the only data used to measure our collective impact in Michigan

All data is from 2021 Service Activity

 Patients Served, Staff and Volunteer totals are projections based on responses received and represent 48 clinics & 3 referral agencies

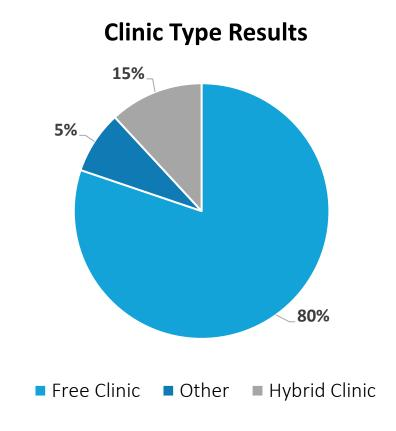


Clinic Types

Free Clinics do not charge any fees or bill any third-party payers (Medicaid, Medicare, etc.)

Hybrid Clinics do not charge patient fees but **do** bill third party payers

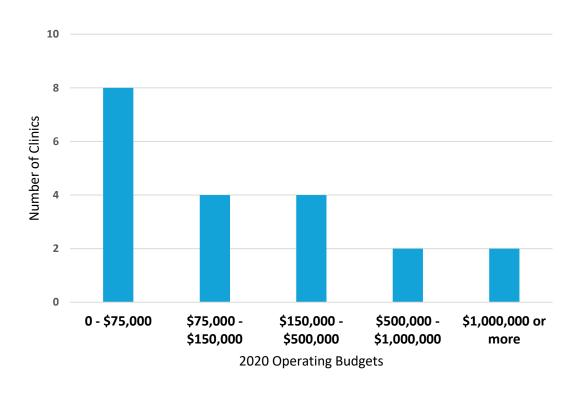
Other may include charitable clinics that charge a fee, referral orgs, etc.



Clinic Operating Costs

60% of clinics have operating budgets below \$150,000

2021 Clinic Budget Results



^{*40%} have budget less than \$75,000

Services Provided

	95% of clinics offer some RX Assistance
	87% of clinics offer Lab Services
U ₉	78% of clinics offer Primary Care
	78% of clinics offer Health Education
	70% of clinics offer Mental Healthcare
	65% of clinics offer Case Management

a Litt	65% of clinics offer Immunizations
	52% of clinics offer Dental
	43% of clinics offer Specialty Care
	43% of clinics offer Imaging (x-ray, MRI, CT)
	35% of clinics offer Vision
	39% of clinics offer Dietician/Nutrition

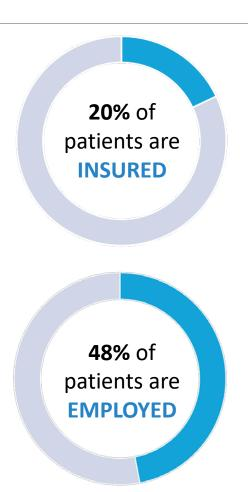
^{*}Largest increases - Mental Health & Case Management over 25% increase

Patients Served

In 2021, Michigan Clinics:

- Served **26,500** individual patients
- Provided **82,500** visits
- Enrolled **10,100** new patients
- *40% of clinics reported an increase in patient care from previous year

*Majority remained same, few decreases reported



Staff and Volunteers

Free clinics rely on a network of over 2,250 volunteers

- 1,775 medical volunteers (32/clinic on average)
- 478 non-medical volunteers (10/clinic on average)

On average, clinics have only 4 paid staff members



Current Needs



Medical Volunteers



Referral Options



Marketing and Public Relations Resources



Specialty Care




Funding Sources



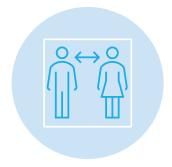
Administrative Volunteers

COVID-19

All clinics maintain modified operations due to COVID 19:









MOST CONTINUE TO OFFER TELEMEDICINE VISITS FOR PATIENTS AND/OR PROVIDERS

SYMPTOM SCREENINGS PRIOR TO CLINIC ENTRY SOCIAL DISTANCING

MASKS WORN DURING PATIENT VISITS

COVID-19 Cont.

Most clinics direct patients to community testing-sites

40% provide on-site testing

Most clinic direct patients to community vaccination-sites

25% provide on-site vaccinations



Thank You!

Take the survey if you haven't: https://bit.ly/3N2kpQW

Contact me with questions: Jeff Compagner

jcompagner@hfhclinic.org

Visit FCOM online:

www.fcomi.org

www.facebook.com/Free-Clinics-Of-Michigan